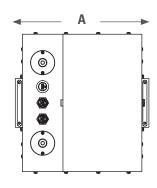
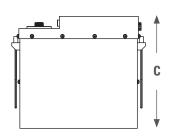


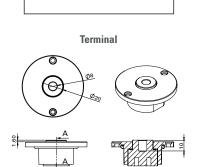
Lithium Ion Battery

Discover Advanced Energy (AES) batteries allow for equipment design and functionality improvements and deliver productivity gains through enhanced cycling, charge time and weight reductions in stationary and mobile applications. Dramatic improvements in cycle life and charge efficiency combined with zero maintenance requirements provide the end user with significant cost of ownership savings.

MECHANICAL DRAWINGS







SECTION 4-4

Terminal units in mm

MECHANICAL SPECIFICATIONS **ELECTRICAL SPECIFICATIONS**

Length (A)	329.5 mm	13 in
Longin (A)	020.0 111111	10 111
Width (B)	347.5 mm	13.7 in
Height (C)	276 mm	10.8 in
Weight	40 kg	88 lb
Terminal	M8	
Terminal Torque	9 Nm +/- 3	6.64 ft-lb
Case Material	Steel	
IP Rating	IP 55	

ELECTRICAL SPECIFICATIONS		
Cell Chemistry	LiFePO ₄	
Cell Modules	8S 22P	
Charge Temperature	0°C / 45°C	32°F / 113°F
Discharge Temperature	-20°C / 50°C	-4°F / 122°F
Storage Temperature	-20°C / 45°C	-4°F / 113°F
Self-Discharge 25°C / 77°F	< 3% per month (battery off)	

ELECTRICAL ODECLEICATIONS

CAUTION: Extra considerations must be given to depths of discharge, operating voltages and currents when designing systems for use at maximum operating temperatures.

Nominal Voltage	25.6 V	
Charge Voltage	27.2 V	
Maximum Voltage*	29.2 V	
Minimum Voltage	22.4 V	
Nominal Capacity (1C)	110 Ah	
Nominal Energy (1C)	2816 Wh	
Max Continuous Current	110 A	
Peak Current	600 A for 3 seconds	

Electrical Specifications at 25°C

Do not exceed maximum voltage at the battery terminals.

Constant Power - Minutes of Discharge				
500 W	1000 W	2000 W	2500 W	
337	168	84	68	
Constant Current - Minutes of Discharge				
@10A	@25A	@50A	@100A	
660	264	132	66	





BENEFITS & FEATURES

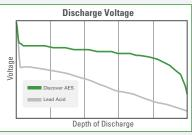
Efficient & Fast Charging

Discover AES batteries are 15% more efficient than lead acid batteries, allowing for reduced charge times and greater utilization of renewable energy sources.



Efficient and Stable Discharge

Deliver > 95% of their capacity at high and stable voltages, increasing equipment performance and reducing motor fatigue.



Partial State of Charge (SOC)

Discover AES batteries will not suffer negative effects from partial SOC.

Weight Efficient

Systems are 1/3 the weight of their lead acid battery equivalent.

Battery Management System

Integrated Battery Management System to prevent abuse outside of current, voltage and temperature limits.

Renewable System Ready

Xanbus commport provides plug and play integration with SE Conext XW+, SW, SCP, ComBox and Solar Charge Controllers.

SAFETY AND PERFORMANCE CERTIFIED

- IEC 62133
- UL 2271 (pending)
- UL1973
- UN 38.3

SHIPPING CLASSIFICATION

• UN 3480, Class 9 (Lithium ion batteries)

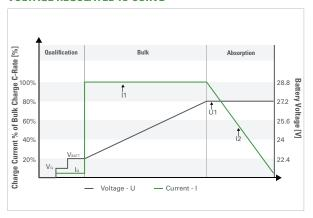


NOTE 1^A: Qualification is a hand shaking procedure that allows a charger to wake up an auto-on equiped AES battery. Qualification is an optional feature and not required for standard charging.

CAUTION:

Extra considerations must be given to depths of discharge, operating voltages and currents when designing systems for use at maximum operating temperatures.

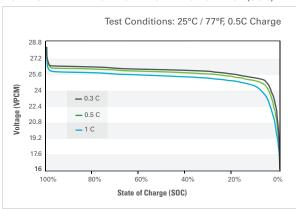
VOLTAGE REGULATED IU CURVE ^A



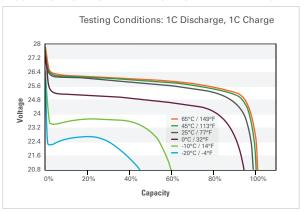
VOLTAGE REGULATED IU CHARGING CURVE PARAMETERS

Nominal Voltage	24 V	
Qualification Voltage (V _Q *)	Min 12 V / Max 24 V (I _Q < 1 A)	
Battery Voltage (V _{BATT)}	≥ 20 V	
Bulk Current (I1)	55 A recommended 110 A maximum	
Absorption Voltage (U1)	27.2 V	
Termination Charge Current	12 ≤ 2 A	
*Qualification is optional to utilize auto-on feature		

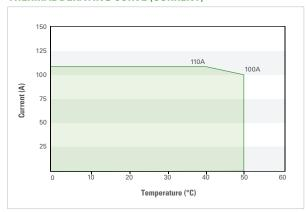
VOLTAGE IN RELATION TO THE STATE OF CHARGE (SOC)



DISCHARGE VOLTAGE IN RELATION TO THE TEMPERATURE



THERMAL DERATING CURVE (CURRENT)



CAUTION:

Direct connection to DC motors without proper safety protection, motor controllers, and external motor voltage clamping systems (such as high power anti-parallel diodes or braking resistor systems) may result in damage to the internal pack protection system which may result in unsafe situations. Please consult Discover technical support before directly connecting any motor loads.

Discover Energy Corp. attempts to ensure the correctness of the product description and data contained herein. We reserve the right to change designs, specifications and pricing at any time without notice or obligation. It is the responsibility of the reader of this information to verify any and all information presented herein.